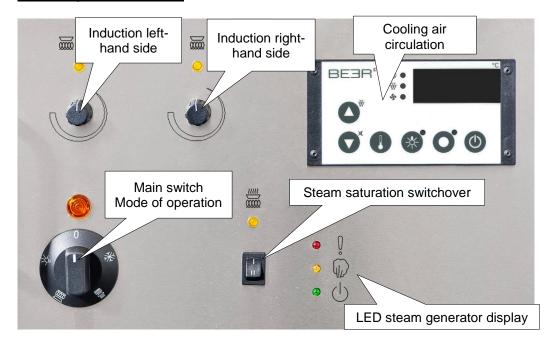


Vulcano - Quick Reference Guide




Before you put the device into service for the first time, read through carefully the "Instructions for setting-up, commissioning, cleaning and maintenance"!

Operating panel overview



Light-/heating channel overview





Select the desired mode of operation: For commissioning, follow the detailed steps on the back.

Instructions for hot operation

Step 1 Select mode of operation







B = Hot steamed (optional) → Check water supply (tank or central water)



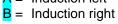
Then with flip switch select steam saturation


I = 66 % II = 100 %



Step 2 Regulate induction

A = Induction left





Step 3 Switch on light/heat top



B = LED On/Off switch

I = On

0 = Off

Instructions for cold operation

Step 1 Select mode of operation

A = cold operation





Step 2 Set desired temperature

A = Button press and hold adjust by pressing









Step 3 Switch on light top

A = Rotary switch 0 - 100 %adjust

B = LED Switch On/Off I = On0 = Off





Instructions for neutral operation

Step 1 Select mode of operation

A = neutral operation





Step 2 Set light top

A = Rotary switch 0 - 100 %continuous



